

Citation: Versace E, Schill J, Nencini AM, Vallortigara G (2016) Naïve Chicks Prefer Hollow Objects. PLoS ONE 11(11): e0166425. doi:10.1371/journal.pone.0166425

Editor: Lesley Joy Rogers, University of New England, Australia, AUSTRALIA

Received: September 18, 2016

Accepted: October 30, 2016

Published: November 16, 2016

Copyright: © 2016 Versace et al. This is an open access article distributed under the terms of the Creative Commons Attribution License, which permits unrestricted use, distribution, and reproduction in any medium, provided the original author and source are credited.

Data Availability Statement: All relevant data are within the paper and its Supporting Information files.

Funding: GV was funded by the ERC Advanced Grant ERC-2011-ADG_20110406, Project No: 295517, PREMESOR. The funders had no role in study design, data collection and analysis, decision to publish, or preparation of the manuscript.

Competing Interests: The authors have declared that no competing interests exist.

RESEARCH ARTICLE

Naïve Chicks Prefer Hollow Objects

Elisabetta Versace¹*, Jana Schill^{1,2}, Andrea Maria Nencini¹, Giorgio Vallortigara¹

1 Center for Mind/Brain Sciences, University of Trento, Rovereto, Italy, 2 Universität Osnabrück, Osnabrück, Germany

* elisabetta.versace@unitn.it

Abstract

Biological predispositions influence approach and avoid responses from the time of birth or hatching. Neonates of species that require parental care (e.g. human babies and chicks of the domestic fowl) are attracted by stimuli associated with animate social partners, such as face-like configurations, biological motion and self-propulsion. The property of being filled is used as a cue of animacy by 8-month-old human infants but it is not known whether this reflects the effect of previous experience. We used chicks of the domestic fowl (Gallus gallus) to investigate whether the property of being filled vs. hollow elicits spontaneous or learned preferences. To this aim we tested preferences of naïve and imprinted chicks for hollow and closed cylinders. Contrary to our expectations, we documented an unlearned attraction for hollow stimuli. The preference for hollow stimuli decreased when chicks were imprinted on filled stimuli but did not increase when chicks were imprinted on hollow stimuli, suggesting that hollowness is not crucial to determine affiliative responses for imprinting objects. When chicks were imprinted on occluded stimuli that could be either filled or hollow, the preference for hollow stimuli emerged again, showing that imprinting does not disrupt the spontaneous preference for hollow objects. Further experiments revealed that hollow objects were mainly attractive by means of depth cues such as darker innards, more than as places to hide or as objects with high contrast. Our findings point to predisposed preferences for hollow objects, and suggest that early predispositions might be driven by factors different from animacy cues.

Introduction

Sensory and cognitive predispositions influence approach and avoid responses from the beginning of life [1–3]. In different species we observe spontaneous preferences for specific colours [4–7], shapes and sizes [6,8,9], configurations [10], dynamics [11,12], and odours [13–16].

In precocial species, individuals are mobile soon after birth, and can be tested when they have little if any experience, to investigate spontaneous preferences [3]. Soon after hatching, chicks of the domestic fowl (*Gallus gallus*), which is a nidifugal species, possess some spontaneous preferences to approach stimuli that are associated with animate social partners [17]. This is not surprising given the fact that, although precocially able to move and feed autonomously, chicks benefit from the presence of the mother hen, which provides shelter, heat, and directs

chicks to appropriate food resources and behavioural responses. When given a choice between a stuffed hen and a stuffed scrambled hen, visually naïve chicks prefer to approach the hen [18,19]. The same preference is consistent across different breeds [20]. Behavioural studies have found that this preference is driven by an unlearned attraction towards the face configuration contained in the stuffed hen [10,18]. Moreover, between the biological movement of a hen or a cat and the rigid motion of a hen rotated on its vertical axis, chicks prefer to approach the biologically moving object [11,21]; and between a self-propelled object and an object propelled by another one, naïve chicks prefer the self-propelled object [12]. Overall, chicks prefer to approach objects which are endowed with more animate features [2,3,22,23]. Early predispositions, though, might also depend on non-social factors, such as finding a shelter or avoiding predators independently of the presence of the mother hen.

Observations on infants [24] suggest that 3-year-old children have a representation of the insides of animate beings as more likely to be filled than those of inanimate objects. Studies on human infants [25] have shown that 8-month-old babies possess expectations about the biological properties of animate and agentive entities. Infants were more surprised to see that selfpropelled and agentive objects were hollow than when there was no evidence that those objects were animate. It is not clear though whether previous experience with animate entities with innards (e.g. the parents) had generated infants' expectations, or whether they arose spontaneously. Moreover, it is not known whether similar expectations are present in other species. We reasoned that chicks of the domestic fowl (Gallus gallus), which are spontaneously attracted by entities which show cues associated with animacy in the absence of previous experience [2,3], might be a convenient subject to identify whether the property of being filled/hollow triggers unlearned preferences. Spontaneous preferences for filled objects in chicks would be in line with the idea that the property of being filled is associated with animate objects and that this preference is not mediated by learning. On the contrary, lack of preferences or a preference for hollow stimuli would indicate that the property of possessing innards is not associated with affiliative responses in chicks.

To investigate this issue, we tested preferences of naïve chicks (**Experiment 1**) maintained in darkness (Experiment 1a) or exposed to light (Experiment 1b) for hollow and closed cylinders of the size and colour that elicit filial responses. Moreover, since chicks rapidly learn features of their social partners by mere exposure through filial imprinting [26,27], they are a valuable model to study the role of experience in modifying spontaneous preferences. To this aim we investigated how imprinting modified unlearned preferences for hollow and filled objects (**Experiment 2**) after imprinting on hollow objects (Experiment 2a), filled objects (Experiment 2b) and objects who could not be perceived hollow or filled because their sides were occluded (Experiment 2c).

Since we noticed an overall preference for hollow objects, we investigated whether this behaviour was elicited by a preference for the stimulus that could better hide the chick (chicks could enter the hollow stimulus). In **Experiment 3** we checked whether the preference for hollow stimuli was still present when the stimuli were too small to host and hide chicks. We tested both dark-reared chicks and chicks exposed to light that had never seen the test stimuli or any other object of similar size, shape and colour. We observed a preference for hollow objects. In **Experiment 4** we checked whether the size of the hollow object was important in determining the preference for hollow objects comparing the preference for the large and the narrow hollow objects. In **Experiment 5** we checked whether the darker colour of the shadows present in the innards of hollow objects has a role in driving preferences for hollow stimuli by comparing preferences for filled objects with a white *vs.* a black stopper (Experiment 5a). Since chicks preference the object with the black stopper, we tested whether the preference for a black cap (Experiment 5b). The observed

preference for the black cap stimulus could be explained both by brightness (chicks preferred lower brightness) and by contrast (chicks preferred greater contrast). To clarify the importance of contrast and brightness in determining the preference for hollow objects, in **Experiment 6** we used two-dimensional stimuli with different colour and identical contrast, i.e. a white disk on a black background *vs.* a black disk on a white background. If the preference of chicks for Hollow *vs.* Filled and for Black *vs.* Hollow was driven by the darker colour (innards or cap), in this contrast chicks should have chosen the white disk on a black background. If the preference was driven by contrast, chicks were expected to have no preference. A preference for the black disk on a white background would be consistent with a preference for darker objects/innards, possibly a cue of depth.

Materials and Methods

Ethical note

All applicable international, national, and/or institutional guidelines for the care and use of animals were followed. This study was approved by the ethical committee of the University of Trento (Organismo Preposto al Benessere degli Animali) prot. N. 14–2015 and was licensed by the Ministero della Salute, authorization n. 1138/2015.

Subjects

The subjects were 24-hour old chicks of the domestic fowl (*Gallus gallus*) of the Hybro strain (a local hybrid variety of the White Leghorn breed). This breed has been selected to be sexually dimorphic at the moment of hatching, and chicks can be easily sexed looking at their feathers. The eggs were obtained from a commercial hatchery (Agricola Berica, Montegalda, Italy), then incubated in complete darkness (as in other experiments on predispositions) at 37.7°C until hatching, with the same procedure used in other tests for spontaneous preferences in chicks [11,12,19]. Three days before hatching humidity was increased from 40% to 60%. Eggs hatched in individual boxes (11 x 8.5 x 14 cm) and chicks could hear their conspecifics but had no visual or tactile contact with conspecifics before the moment of test. The exact number of chicks used in each experiment, divided by sex and test stimuli, is presented in Table 1 (chicks that did not move from the central area were excluded from the analyses since they did not show any preference). Each subject was tested only once. The complete dataset is available in the Supporting material (S1 Data).

Test stimuli

Test stimuli are shown in Fig 1. In Experiment 1 and 2 test stimuli were large plastic tubes (12 cm, ø 4 cm) left open (Hollow, Fig 1A) or closed with a white cap (Filled, Fig 1B), with an orange external surface and a white internal surface. In Experiment 3 we used the same stimuli with the only difference that the diameter was 2.5 cm (Narrow stimuli are shown in Fig 1C and 1D). In Experiment 4 we used Large and Narrow hollow stimuli (Fig 1A and 1C). In Experiment 5 we used stimuli similar to those used in Experiments 1 and 2 with the only difference that one cap was black (Fig 1E). In Experiment 6 we used a white disk on a black background, and a black disk on a white background (Fig 1F) with a diameter of 4 cm located at 4.5 cm from the ground.

Imprinting stimuli

In Experiment 2 chicks were individually imprinted on orange cylinders (12 cm, \emptyset 4 cm), that were presented through a 7.5 x 10 cm transparent plastic window. Imprinting lasted 24 ± 3



Table 1. Chicks used in each experiment.

| Experiment | Experience | Test stimuli | Females | Males |
|------------|---------------------|-----------------------------|---------|-------|
| 1a | Naïve: Dark-reared | Hollow—Filled (large) | 57 | 52 |
| 1b | Naïve: Light-reared | Hollow—Filled (large) | 27 | 26 |
| 2a | Imprinted: Occluded | Hollow—Filled (large) | 37 | 27 |
| 2b | Imprinted: Filled | Hollow—Filled (large) | 57 | 63 |
| 2c | Imprinted: Hollow | Hollow—Filled (large) | 55 | 65 |
| 3 | Naïve: Light-reared | Hollow—Filled (narrow) | 17 | 14 |
| 4 | Naïve: Dark-reared | Large—Narrow (hollow) | 47 | 36 |
| 5a | Naïve: Dark-reared | White—Black (large filled) | 11 | 16 |
| 5b | Naïve: Light-reared | Hollow—Black filled (large) | 19 | 21 |
| 6 | Naïve: Dark-reared | White disk—Black disk | 18 | 16 |

doi:10.1371/journal.pone.0166425.t001

hours and was immediately followed by the test. Chicks had no direct interaction with the stimulus during imprinting and the only interaction with conspecifics was auditory. In the Occluded condition the cylinder was presented horizontally and the chicks could not see whether it was hollow or filled because the edges were covered. In the Hollow and Filled condition the hollow and the filled cylinder were presented perpendicular to the transparent window and the chick could see whether it was hollow or not.

Test apparatus

The experiments took place in a 100 x 30 x 31 cm white arena open on the top (see Fig 2). Test stimuli were located in the middle of each short side on a white plastic platform that was 4.5 cm high. The box was virtually divided into three areas: a left area (41 cm), a central area (18 cm) and a right area (41 cm). The white platforms occupied 15 cm in each side area. In Experiment 6, the platforms were removed and the stimuli were placed directly on the walls of the apparatus. The right-left position of the stimuli was counterbalanced between subjects.

Procedure

Imprinting. Soon after hatching, in the imprinting experiments chicks were individually exposed to the imprinting stimulus for 24 hours under constant light before testing. Imprinting cages were $28 \times 38 \times 32$ cm and the stimulus was presented through a transparent partition (7.5 x 10 cm). In this way chicks had no direct interaction with the stimuli before testing, similarly to naïve chicks that had never experienced stimuli like those used during the test.

Test: procedure and data analysis. We followed the same procedure in all experiments. Each chick was individually located in the centre area facing the long side of the box opposite to the experimenter and video recorded for 360 seconds. We recorded which side area was entered first (First choice) and the seconds spent in each side area. The chick was considered to have entered a new sector as soon as it crossed the borderline with both feet. After the testing phase chicks were not used in any other experiment. For the chicks which entered side areas that indicate a choice we checked whether the first choice was significantly different from the 0.5 chance level using a Chi-squared test, with alpha = 0.05.

For each chick that left the central area we calculated an index of preference for the Hollow stimulus (Experiments 1, 2 and 3) or an index of preference for the Narrow (Experiment 4) or


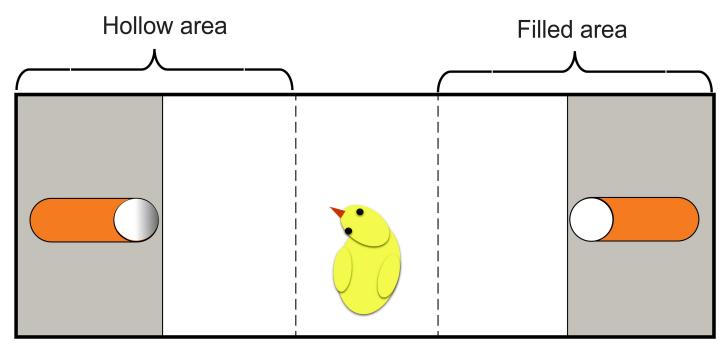
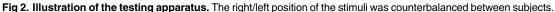


Fig 1. Stimuli used in Experiment 1 and 2 (A and B), Experiment 3 (C and D), Experiment 4 (A and C), Experiment 5 (A and E), and Experiment 6 (Panel F shows the Black disk on the white background. The other stimulus was a White disk on a black background).

PLOS ONE





PLOS ONE

Black stimulus (Experiment 5) in this way:

| TT-11 | seconds in the Hollow stimulus area | | |
|---------------------|---|--|--|
| Hollow preference = | seconds in the Hollow stimulus area + seconds in the Filled stimulus area | | |
| Namou proforma a - | seconds in the Narrow stimulus area | | |
| Narrow prejerence = | seconds in the Narrow stimulus area + seconds in the Large stimulus area | | |
| Plack traferous of | seconds in the Black stimulus area | | |
| ыиск prejerence = | seconds in the Black stimulus area + seconds in the White stimulus area | | |

For all indices, 1 indicates a full preference for the respective stimulus (Hollow, Narrow, Black), 0.5 no preference and 0 a full preference for the opposite stimulus (Filled, Large, White). Since all data had a bimodal distribution with peaks on the extremes (0 and 1) we used non-parametric statistics to test for significance: the Kruskal-Wallis test to test for differences between conditions and sexes, and the Mann-Whitney-Wilcoxon one-sample test *vs.* the 0.5 chance level.

Chicks that did not make any choice were excluded from the analyses.

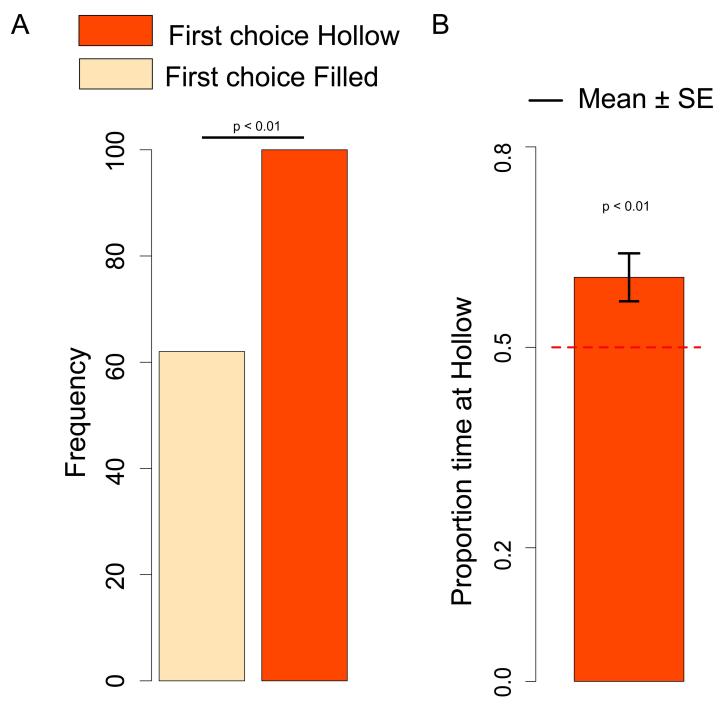
Results

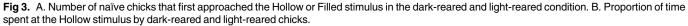
Experiment 1: naïve chicks (dark-reared and light-reared) tested with Hollow vs. Filled stimuli

We assessed the preference for the hollow/filled object in naïve chicks, namely dark-reared and light-reared chicks that had never experienced any of the test stimuli before the test.

First choice. There was no significant difference between dark- and light-reared chicks (Chi-square = 0.073, df = 1, p = 0.79), and in both conditions chicks had the same trend, therefore we collapsed the two naïve conditions for further analyses. The number of chicks that

approached the Hollow *vs*. Filled stimulus was significantly different from chance (Chisquare = 8.91, df = 1, p = 0.003) with an overall preference for the Hollow stimulus (Fig 3A). Compared to dark-reared chicks, naïve chicks exposed to light or other stimulation are known to exhibit stronger predisposed preferences [11,28], and we could use a smaller sample for light-reared chicks.





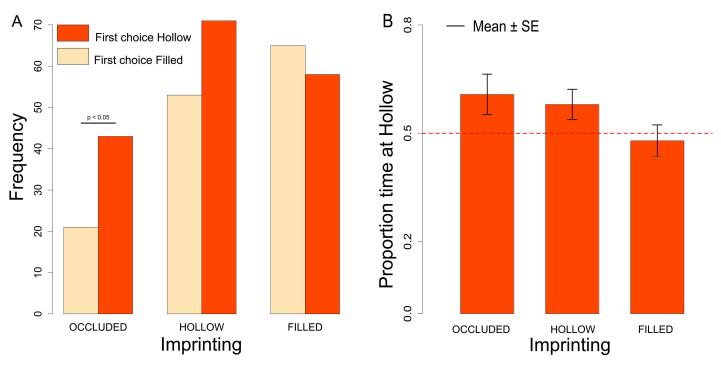
doi:10.1371/journal.pone.0166425.g003

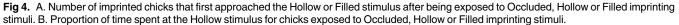
Hollow preference. Considering the Hollow preference index we did not observe any significant Sex difference (Kruskal-Wallis test: H = 0.32, df = 1, p = 0.57) or Exposure (dark- vs. light-rearing) difference (Kruskal-Wallis test: H = 0.07, df = 1, p = 0.79), therefore we collapsed the two naïve conditions for further analyses. We documented a significant preference for the Hollow stimulus (Mann-Whitney test: V = 8053, df = 1, p = 0.01), see Fig 3B.

Experiment 2: chicks imprinted with Hollow, Filled or Occluded and tested with Hollow vs. Filled stimuli

To investigate the role of experience in determining the preferences for hollow objects we investigated the preference for the hollow/filled object in imprinted chicks, namely chicks that had been exposed to the filled or hollow object, or to an object located horizontally the sides of which were occluded, so that it did not show whether it was filled or hollow.

First choice. The number of chicks that approached the Hollow *vs*. Filled stimulus was significantly different between imprinting conditions (Chi-square = 7.15, df = 2, p = 0.028). Chicks imprinted on the Occluded object showed a significant preference for the Hollow object (Chi-square = 7.56, df = 1, p = 0.006), whereas chicks imprinted on the Filled (Chi-square = 0.40, df = 1, p = 0.53) and Hollow object (Chi-square = 2.61, df = 1, p = 0.11) did not. While the first choice of chicks imprinted on the Occluded object did not differ from the first choice of chicks imprinted on the Hollow object (Chi-square = 1.35, df = 1, p = 0.24), there was a significant difference between the first choice of chicks imprinted on the Occluded object (Chi-square = 6.02, df = 1, p = 0.014). Only chicks imprinted on the Filled object had a tendency to choose the Filled object (Fig 4A). While running the experiments, we noticed a trend for a sex difference





doi:10.1371/journal.pone.0166425.g004

between hollow/filled imprinted chicks. In the light of the documented sex differences in the preference for the slight novelty of imprinting objects between male and female chicks [29,30], we decided to increase the sample in these conditions to clarify whether it was a spurious effect. After increasing the sample, the trend disappeared, but we ended up with a larger sample size for these two groups.

Hollow preference. Considering the Hollow preference index we did not observe any significant Sex difference (Kruskal-Wallis test: H = 1.60, df = 1, p = 0.21) or Exposure difference (Kruskal-Wallis test: H = 3.66, df = 2, p = 0.161). We observed an overall trend for preferring the Hollow stimulus (Mann-Whitney test: V = 27016.5, df = 1, p = 0.063), that turned out highly significant when considering only the chicks never exposed to filled stimuli, namely chicks imprinted on the Occluded and Hollow objects (Mann-Whitney test: V = 10721.5, df = 1, p = 0.009), see Fig 4B.

Experiment 3: naïve chicks tested with narrow Hollow vs. narrow Filled stimuli

To investigate the extent and consistency of the hollow preference, we tested the preference for the hollow/filled object in naïve chicks, using smaller stimuli than those used in Experiment 1.

First choice. Chicks confirmed the preference for hollow stimuli (Chi-square = 17.06, df = 1, p < 0.001), see Fig 5A.

Hollow preference. Considering the Hollow preference index we did not observe any significant Sex difference (Kruskal-Wallis test: H = 1.46, df = 1, p = 0.23) but an overall preference for the Hollow stimulus (Mann-Whitney test: V = 461, df = 1, p < 0.001), see Fig 5B.

Experiment 4: naïve chicks tested with Large hollow vs. Narrow hollow stimuli

To investigate whether the preference of young chicks for hollow objects was driven by the possibility to hide inside hollow objects, we presented naïve dark-reared chicks with a choice between Large (4 cm in diameter, large enough to hide a chick) and Narrow hollow stimuli (2.5 cm in diameter, too small to hide a chick).

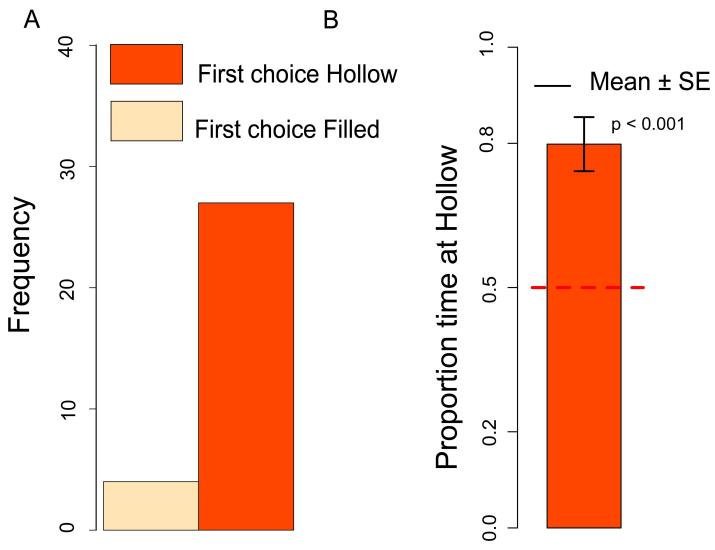
First choice. The number of chicks that approached the Large *vs*. Narrow stimulus was not significantly different between Sexes (Chi-square = 0.14, df = 1, p = 0.71), therefore we collapsed the data from males and females together. There was no significant preference for the Large or Narrow stimulus (Chi-square = 0.108, df = 1, p = 0.74), suggesting that the possibility to hide inside the Large hollow stimuli is not the main drive of the preference for hollow stimuli.

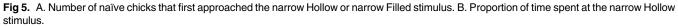
Narrow preference. Considering the Narrow preference index we did not observe any significant Sex difference (Kruskal-Wallis test: H = 0.11, df = 1, p = 0.74). Overall we observed no significant preference for Large or Narrow stimuli (Mann-Whitney test: V = 1583.5, df = 1, p = 0.56).

Experiment 5a: naïve chicks tested with filled White vs. filled Black stimuli

First choice. The number of chicks that approached the White *vs.* Black stimulus was not significantly different between Sexes (Chi-square = 0.12, df = 1, p = 0.73), therefore we collapsed the data from males and females together. We observed a significant preference for the Black stimulus (Chi-square = 16.33, df = 1, p < 0.001), see Fig 6A.





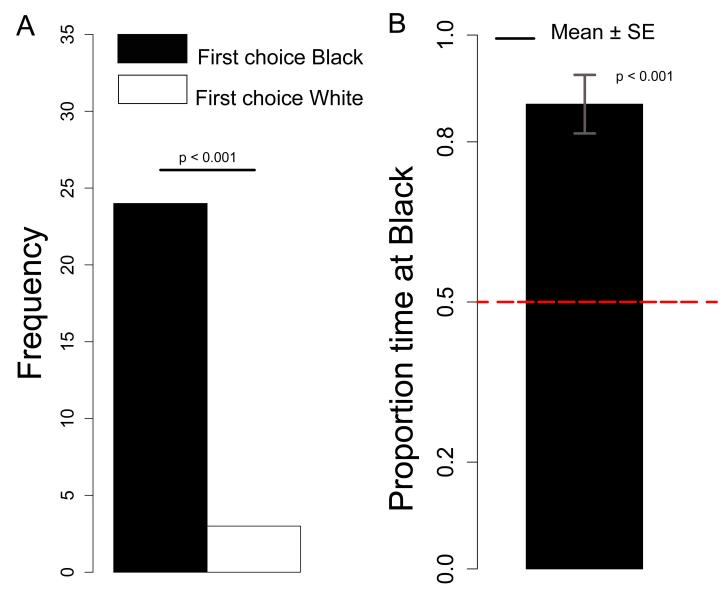


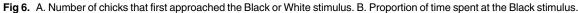
Black preference. Considering the Black preference index, we did not observe any significant Sex difference (Kruskal-Wallis test: H = 0.066, df = 1, p = 0.80). Overall we observed a significant preference for the Black stimulus (Mann-Whitney test: V = 354, df = 1, p < 0.001), see Fig 6B.

Experiment 5b: naïve chicks tested with filled Black vs. Hollow stimuli

First choice. The number of chicks that approached the Hollow *vs.* Black stimulus was not significantly different between Sexes (Chi-square = 0.307, df = 1, p = 0.58), therefore we collapsed the data from males and females together. We observed a significant preference for the Black stimulus (Chi-square = 14.4, df = 1, p < 0.001), see Fig 7A.

Black preference. Considering the Black preference index we did not observe any significant Sex difference (Chi-square = 0.818, df = 1, p = 0.366). Overall we observed a significant preference for the Black stimulus (Mann-Whitney test: V = 174, p < 0.001), see Fig 7B.





PLOS ONE

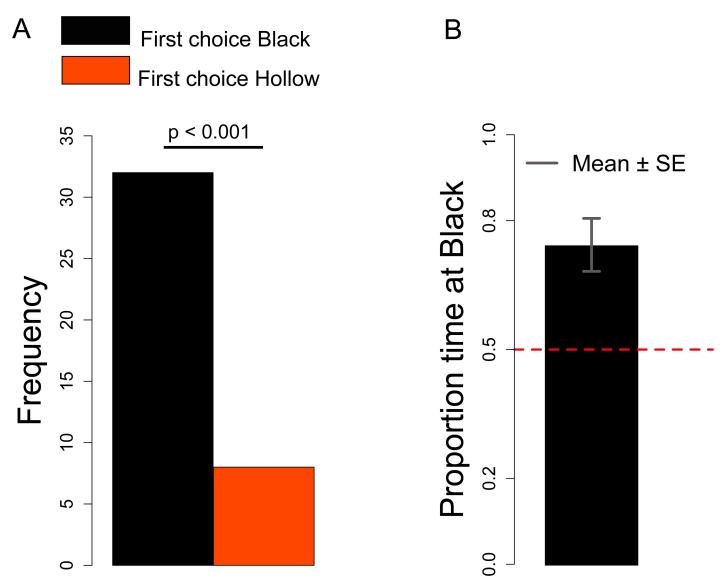
Experiment 6: naïve chicks tested with a White disk on a black background *vs*. a Black disk on a white background

First choice. The number of chicks that approached the White *vs.* Black disk was not significantly different between Sexes (Chi-square = 0.166, df = 1, p = 0.68). Overall we observed a significant preference for the Black stimulus (Chi-square = 19.882, df = 1, p < 0.001), see Fig 8A.

Black preference. Considering the Black preference index we did not observe any significant Sex difference (Kruskal-Wallis $\chi^2 = 0.65$, df = 1, p = 0.42). Overall we observed a significant preference for the Black stimulus (Mann-Whitney test: V = 519, df = 1, p < 0.001), see Fig 8B.

Discussion

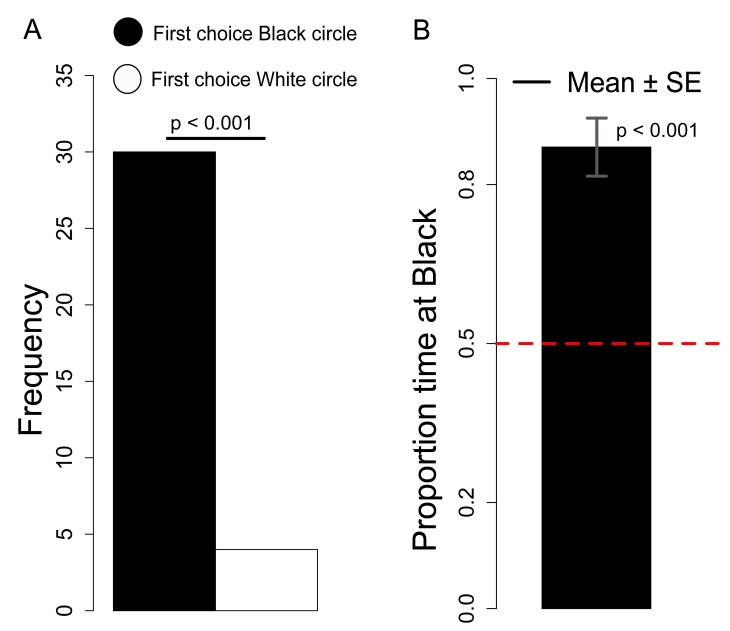
We investigated whether the mere presence or absence of visible innards might trigger spontaneous approach preferences of young chicks for the first conspicuous objects encountered in

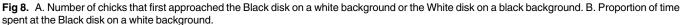




PLOS ONE

their life, and whether experience might bias chicks' preferences concerning the innards of imprinting objects. In our experiments we consistently observed a preference of naïve chicks for approaching hollow objects. The same preference held for chicks that during imprinting had been exposed to objects occluded on their sides, that therefore were not explicitly filled or hollow. The preference for hollow objects decreased when chicks were imprinted for 24 hours on filled objects, suggesting that chicks are sensitive to this feature of the imprinting objects, and that even a brief experience can modify preferences for hollow/filled objects. Yet, we did not observe an increase of the preference for hollow objects after imprinting on hollow objects, and difference in performance between chicks imprinted on hollow and filled objects was not strong. This suggests that, after imprinting takes place, the feature of being hollow or filled is not crucial to change the perceived familiarity of the stimuli. Chicks imprinted on occluded cylinders that discover at test for the first time the hollow/filled distinction for the imprinting object approach more often hollow objects, similarly to what naïve chicks do. This suggests





PLOS ONE

that hollow stimuli—instead of opaque cylinders that could hide something potentially more interesting than an empty cavity—are more attractive for both naïve and imprinted chicks. Hence, in young chicks the property of possessing innards does not drive affiliative responses.

To establish which property of hollow objects was attractive for chicks we ran a series of subsequent experiments to investigate whether chicks were attracted by hollow objects as hiding cavities, and/or whether the brightness and contrast of hollow objects were attractive cues that triggered exploration. Although inexperienced chicks spontaneously recognize the properties of occluding objects, and search objects behind barriers that completely occlude them [31], in our experiments chicks did not prefer larger hollow objects, in which they could more easily hide, to smaller hollow objects. This suggests that the preference for hollow objects is not mainly driven by the possibility of hiding inside them as shelters. On the contrary, chicks were more attracted by darker insides or darker "caps". The attractive feature of hollow objects could be either the darker part inside the object (its shadows, which are a depth cue), or the higher contrast introduced by the presence of shadows. If the contrast but not the lower brightness was attracting the chicks, we expected them to have no preference when facing a choice between two scenes with the same (but opposite) contrast: a white disk on a black background and a black disk on a white background. Instead, in this setting chicks strongly preferred the black disk on a white background, suggesting that lower brightness of an object but not the contrast per se is attractive for chicks. Further studies should clarify whether chicks show a preference for concave *vs.* convex objects, the role of the overall volume of the stimuli in determining early preferences and the interaction between hollowness of stimuli and predispositions for animacy cues.

To sum up, naïve chicks exhibited a consistent preference for hollow objects, which was mainly mediated by the lower brightness of the insides, probably perceived as a depth cue. This preference could be modified by imprinting experience, by mere exposure of chicks to a filled object for 24 hours. At least for still objects such as the stimuli used in our experiments, the property of being "filled" does not make objects more attractive as imprinting objects for chicks of the domestic fowl. This suggests that cues possibly not connected to animacy might drive predisposed approach responses in chicks. Further experiments should clarify whether the preference for hollow *vs.* filled objects is modified introducing cues of animacy, such as the presence of movement or face configurations in the presented objects.

Supporting Information

S1 Data. Experimental dataset. (TXT)

Author Contributions

Conceptualization: EV GV. Data curation: EV JS. Formal analysis: EV JS. Funding acquisition: GV. Investigation: JS AMN EV. Methodology: EV JS. Project administration: GV. Resources: EV JS. Software: EV JS. Supervision: EV GV. Validation: EV JS AMN. Visualization: EV JS. Writing – original draft: EV.

References

- 1. Vallortigara G. Core knowledge of object, number, and geometry: A comparative and neural approach. Cogn Neuropsychol. 2012; 29: 213–236. doi: 10.1080/02643294.2012.654772 PMID: 22292801
- Rosa Salva O, Mayer U, Vallortigara G. Roots of a social brain: Developmental models of emerging animacy-detection mechanisms. Neurosci Biobehav Rev. Elsevier Ltd; 2015; 50: 150–168. doi: 10.1016/j. neubiorev.2014.12.015 PMID: 25544151
- Versace E, Vallortigara G. Origins of knowledge: Insights from precocial species. Front Behav Neurosci. 2015; 9: 338. doi: 10.3389/fnbeh.2015.00338 PMID: 26696856
- Giurfa M, Nunez J, Chittka L, Menzel R. Colour preferences of flower-naive honeybees. J Comp Physiol A. 1995; 177. doi: 10.1007/BF00192415
- Raine NE, Chittka L. The Adaptive Significance of Sensory Bias in a Foraging Context: Floral Colour Preferences in the Bumblebee Bombus terrestris. PLoS One. 2007; 2: e556. doi: <u>10.1371/journal.pone.</u> 0000556 PMID: <u>17579727</u>
- Ham AD, Osorio D. Colour preferences and colour vision in poultry chicks. Proc R Soc B Biol Sci. 2007; 274: 1941–8. doi: 10.1098/rspb.2007.0538 PMID: 17550879
- 7. Schaefer H, Hess H. Color Preferences in Imprinting Objects. Z Tierpsychol. 1951; 16: 161–172.
- 8. Schulman AH, Hale BE, Graves H. Visual stimulus characteristics for initial approach response in chicks (*Gallus domesticus*). Anim Behav. 1970; 18: 461–466.
- Fabricius E, Boyd H. Experiments on the following-reaction of ducklings. Wildfowl Trust Annu Rep.: 84– 89.
- Rosa-Salva O, Regolin L, Vallortigara G. Faces are special for newly hatched chicks: evidence for inborn domain-specific mechanisms underlying spontaneous preferences for face-like stimuli. Dev Sci. 2010; 13: 565–77. doi: 10.1111/j.1467-7687.2009.00914.x PMID: 20590721
- Vallortigara G, Regolin L, Marconato F. Visually inexperienced chicks exhibit spontaneous preference for biological motion patterns. PLoS Biol. 2005; 3: e208. doi: <u>10.1371/journal.pbio.0030208</u> PMID: 15934787
- Mascalzoni E, Regolin L, Vallortigara G. Innate sensitivity for self-propelled causal agency in newly hatched chicks. Proc Natl Acad Sci U S A. 2010; 107: 4483–5. doi: <u>10.1073/pnas.0908792107</u> PMID: 20160095
- Versace E, Reisenberger J. Large-scale assessment of olfactory preferences and learning in *Drosophila melanogaster*. behavioural and genetic components. PeerJ. 2015; 3: e1214. doi: 10.7717/peerj.1214 PMID: 26357595
- Keesey IW, Knaden M, Hansson BS. Olfactory Specialization in *Drosophila suzukii* Supports an Ecological Shift in Host Preference from Rotten to Fresh Fruit. J Chem Ecol. 2015; doi: <u>10.1007/s10886-015-0544-3</u> PMID: <u>25618323</u>
- Knaden M, Strutz A, Ahsan J, Sachse S, Hansson BS. Spatial Representation of Odorant Valence in an Insect Brain. Cell Rep. 2012; 1: 392–399. doi: 10.1016/j.celrep.2012.03.002 PMID: 22832228
- Dekker T, Revadi S, Mansourian S, Ramasamy S, Lebreton S, Becher PG, et al. Loss of Drosophila pheromone reverses its role in sexual communication in *Drosophila suzukii*. Proc Biol Sci. 2015; 282: 20143018. doi: 10.1098/rspb.2014.3018 PMID: 25716789
- Vallortigara G. Aristotle and the chicken: Animacy and the origins of beliefs. In: Fasolo A, editor. The Theory of Evolution and its Impact. New York: Springer International Publishing; 2012. pp. 189–200.
- Johnson MH, Horn G. Development of filial preferences in dark-reared chicks. Anim Behav. 1988; 36: 675–683. doi: 10.1016/S0003-3472(88)80150-7
- Mayer U, Rosa-Salva O, Lorenzi E, Vallortigara G. Social predisposition dependent neuronal activity in the intermediate medial mesopallium of domestic chicks (*Gallus gallus domesticus*). Behav Brain Res. Elsevier B.V.; 2016; 310: 93–102. doi: 10.1016/j.bbr.2016.05.019 PMID: 27173429
- Versace E, Fracasso I, Baldan G, Dalle Zotte A, Vallortigara G. Newborn chicks show inherited variability in early social predispositions for hen-like stimuli. bioRxiv. 2016; 1–25. <u>http://dx.doi.org/10.1101/</u> 071456.
- 21. Miura M, Matsushima T. Biological motion facilitates imprinting. Anim Behav. 2016; 116: 171–180. doi: 10.1016/j.anbehav.2016.03.025
- Di Giorgio E, Loveland J, Mayer U, Rosa-Salva O, Versace E, Vallortigara G. Filial responses as predisposed and learned preferences: Early attachment in chicks and babies. Behav Brain Res. 2016;
- 23. Rosa-Salva O, Grassi M, Lorenzi E, Regolin L, Vallortigara G. Spontaneous preference for visual cues of animacy in naïve domestic chicks: the case of speed changes. Cognition. 2016;

- Gelman R. First principles organize attention to and learning about relevant data: Number and the animate-inanimate distinction as examples. Cogn Sci. 1990; 14: 79–106.
- 25. Setoh P, Wu D, Baillargeon R, Gelman R. Young infants have biological expectations about animals. Proc Natl Acad Sci U S A. 2013; 110: 15937–42. doi: 10.1073/pnas.1314075110 PMID: 24003134
- 26. Horn G. Memory, imprinting, and the brain an inquiry into mechanisms. Oxford: Clarendon Press; 1985.
- 27. McCabe BJ. Imprinting. Wiley Interdiscip Rev Cogn Sci. 2013; 4: 375–390. doi: 10.1002/wcs.1231 PMID: 26304225
- Egorova O V, Anokhin K V. Experimental analysis of the processes of systems genesis: expression of the c-fos gene in the chick brain during treatments inducing the development of the species-specific results-of-action acceptor. Neurosci Behav Physiol. 2003; 33: 209–16. PMID: 12762586
- **29.** Vallortigara G, Andrew RJ. Lateralization of response by chicks to change in a model partner. Anim Behav. 1991; 41: 187–194.
- **30.** Vallortigara G, Andrew RJ. Differential involvement of right and left hemisphere in individual recognition in the domestic chick. Behav Processes. 1994; 33: 41–57. doi: 10.1016/0376-6357(94)90059-0 PMID: 24925239
- Chiandetti C, Vallortigara G. Intuitive physical reasoning about occluded objects by inexperienced chicks. Proc R Soc B Biol Sci. 2011; 278: 2621–7. doi: 10.1098/rspb.2010.2381 PMID: 21270036